Radio detection of high-energy cosmic rays with the Auger Engineering Radio Array

Frank G. Schröder^{a,*}, for the Pierre Auger Collaboration^b

^aInstitut für Kernphysik, Karlsruhe Institute of Technology (KIT), Karlsruhe, Germany ^bObservatorio Pierre Auger, Malargüe, Argentina, (full author list: http://www.auger.org/archive/authors_2015_06.html)

Abstract

The Auger Engineering Radio Array (AERA) is an enhancement of the Pierre Auger Observatory in Argentina. Covering about The Auger Engineering Radio Array (AERA) is an enhancement of the Pierre Auger Observatory in Argentina. Ctaray for cosmic-ray observation. It consists of more than 150 antenna statist the radio signal emitted by air showers, i.e., cascades of secondary particles caused by primary cosmic rays hitting th the beginning, technical goals had been in focus: first of all, the successful demonstration that a large-scale consisting of autonomous stations is feasible. Moreover, techniques for calibration of the antennas and time calibratic consisting of autonomous stations is feasible. Moreover, techniques for calibration of different techniques. For the direction and energy of air showers, the precision achieved by AERA is already competitive of primary particle, several methods are tested and optimized. By combining AERA with the particle detectors better understanding of cosmic rays in the energy range from approximately 0.3 to 10 EeV, i.e., significantly higher preceding radio arrays.
1. Introduction The Auger Engineering Radio Array (AERA) detects cosmic rays, extensive air showers, radio detectors detectors to lower its energy threshold cle for some of the Surface detectors additional und tilation counters are installed. These counters we accurate measurement of the muon number, whit polited for air-shower analyses as well as for the ugraded in size. It now consists of 153 antenna array delicated to cosmic-ray measurements. The Firer Auger Observatory consists of several detectors and with different spacings over an area of approximately 17 km². Thus, it currently is the largest antenna array delicated to cosmic-ray measurements. The Firer Auger Observatory consists of 153 antenna array of 1660 surface detectors measuring secondary and observing fluorescence emission caused by the air showers with different detectors weasurement of the upgraded surface detectors action and the ugraded surface detectors yielding content and observing fluorescence emission caused by the air 17 km², AERA is the world-largest antenna array for cosmic-ray observation. It consists of more than 150 antenna stations detecting the radio signal emitted by air showers, i.e., cascades of secondary particles caused by primary cosmic rays hitting the atmosphere. At the beginning, technical goals had been in focus: first of all, the successful demonstration that a large-scale antenna array consisting of autonomous stations is feasible. Moreover, techniques for calibration of the antennas and time calibration of the array have been developed, as well as special software for the data analysis. Meanwhile physics goals come into focus. At the Pierre Auger Observatory air showers are simultaneously detected by several detector systems, in particular water-Cherenkov detectors at the surface, underground muon detectors, and fluorescence telescopes, which enables cross-calibration of different detection techniques. For the direction and energy of air showers, the precision achieved by AERA is already competitive; for the type of primary particle, several methods are tested and optimized. By combining AERA with the particle detectors we aim for a better understanding of cosmic rays in the energy range from approximately 0.3 to 10 EeV, i.e., significantly higher energies than

detectors, and will soon be upgraded adding a scintillation detector on top [2]. By this upgrade the accuracy for the separation of secondary muons and electrons of the air shower will be increased. This is important, since the size ratio of the electromagnetic and muonic air-shower components provides one of the two most important estimators of the type of the primary cosmic-ray particles. Another estimator is the atmospheric depth of the shower maximum, which is obtained from the fluorescence measurements, but only during dark nights with clear sky.

In an enhancement area, the Pierre Auger Observatory features additional detectors (see Fig. 1): the Auger Muon and Infill Ground Array (AMIGA) has a reduced spacing of the surface detectors to lower its energy threshold close to 10^{17} eV. For some of the surface detectors additional underground scintillation counters are installed. These counters enable a more accurate measurement of the muon number, which can be exploited for air-shower analyses as well as for calibration of the upgraded surface detectors. AERA covers a large part of AMIGA, and in particular the full area already equipped with

This setup enables simultaneous measurements of the same air showers with different detectors yielding complementary information. Like the fluorescence signal, the radio signal is generated by the electromagnetic component of the air shower during the shower development, yet, by a different mechanism. The radio emission mainly originates from the geomagnetic deflection of the electrons and positrons [3], which is coherently amplified at wavelengths of a few meters, since this is the typical thickness of the shower front. Askaryan emission [4], i.e., radio emission due to the time-varying net-charge excess of the shower also contributes, but is almost an order of magnitude weaker. The surface detectors are sensitive to the muonic and electromagnetic shower components, the muon counters only to the muonic component. Hence the combination of the different detectors should enhance the total accuracy of the air-shower measurements, which is investigated experimentally comparing AERA and AMIGA with fluorescence measurements.

^{*}Corresponding author Email address: frank.schroeder@kit.edu (Frank G. Schröder)

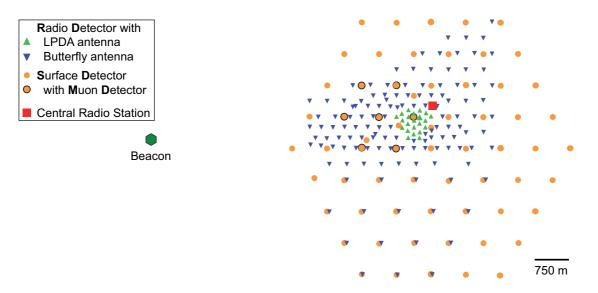


Figure 1: Map of the enhancement area of the Pierre Auger Observatory consisting mainly of the Auger Muon and Infill Ground Array (AMIGA) and the Auger Engineering Radio Array (AERA). Each side of the hexagon is about 3 km long, and the spacing between the surface detectors for the air-shower particles is 750 m. AERA features radio detectors with antennas of different types, a reference beacon, and a central radio station for data-acquisition and monitoring purposes.

AERA is a multi-purpose experiment aiming at several technological and scientific goals:

- Demonstrating the technical feasibility of a large-scale radio array consisting of remote antenna stations. For this purpose, AERA features different type of antennas, station electronics, data-acquisition systems, and layouts for the antenna array. Thus, the advantages and short-comings of the different configurations can be compared. For large scale applicability, a radio array has to balance physics features, e.g., aiming at maximum accuracy and lowest possible threshold, with economic and manpower resources. Hence, AERA enables the community to get a realistic estimate of the demands and possibilities.
- Calibration of the radio signal emitted by air showers. Knowing all features of the radio signal is the basis for the reconstruction of the air-shower properties, which in particular are the direction, the energy, and the position of the shower maximum. The latter is a key observable to statistically estimate the mass composition of the primary cosmic particles. The understanding of the signal properties has to be sufficiently deep, to compete in the precision for the airshower parameters with other detection techniques. Probably, this goal has already been achieved, although with respect to the shower maximum, the experimental proof still has to be delivered, e.g., by comparing the radio values for the shower maximum to the measurements of the fluorescence telescopes.
- Cosmic-ray science in the energy range from a few 10^{17} eV to 10^{19} eV. This is approximately the range from the second knee to the ankle in the cosmic-ray energy spectrum, where a transition from galactic to yet unknown extra-galactic cosmic rays is expected. AERA will provide measurements of the energy and estimations for the mass composition in this energy range. Hybrid analyses

combining the AERA measurements with the particle and fluorescence measurements have the potential to enhance the total accuracy compared to the individual performance of the detectors. This will help to better discriminate between different theoretical models for the transition from galactic to extragalactic cosmic rays.

2. Detector Description

Before AERA, the feasibility of the digital radio-detection technique had already been proven by smaller experiments at lower energies, namely LOPES [5] and CODALEMA [6]. Therefore, it is a technological success by itself, that AERA by now detected more than 5000 air showers using a sparse antenna spacing of 150 m and more (see Figs. 2 and 3 for an example event). For this, AERA uses a frequency range similar to other experiments, namely 30 - 80 MHz, since this band provides a good signal-to-noise ratio at distances of a few 100 m from the shower axis. Each AERA station features at least two orthogonal antennas, which enables a reconstruction of the electric-field vector.

In contrast to predecessors, AERA stations are autonomous and remote. This means that each station features its own local power supply via solar panel and battery, and its own local analog and digital electronics, which records and buffers the time series of the electric field measured by the antennas. Upon request, individual stations transfer the measured data to a central data-acquisition using wireless communication.

At AERA mainly two different types of antennas are used: logarithmic periodic dipole antennas (LPDAs) (Fig. 4), which feature a gain pattern relatively independent from ground conditions, and butterfly antennas (Fig. 5), which are easier to deploy and feature a higher gain. Furthermore, different prototypes for the vertical component of the electric field are currently under

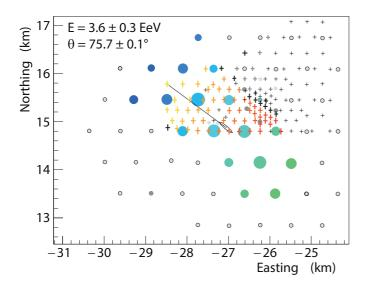


Figure 2: Footprint of an inclined event. Colored circles are particle detectors with signal, crosses are antenna stations, where in both cases the color code indicates the arrival time of the signal. The shower direction and core is indicated by the line with the ellipse.

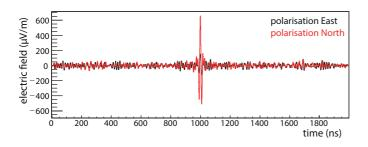


Figure 3: Time series of the east-west and north-south polarization of the electric field recorded at one station of the example event shown in figure 2. The radio pulse has a typical width of a few 10 ns, where the pulse shape is mainly determined by the response of the analog bandpass filter in the signal chain.

test at AERA, which could further enhance the sensitivity for inclined showers.

The effect of the antennas on the amplitudes and phases of measured signals is taken into account during analysis. For this purpose we use dedicated simulations as well as calibration measurements of the antennas [7]. Since also the properties of all analog components, i.e., filters, amplifiers and cables, are known, the measured electric field can be reconstructed in physical units (V/m) at each antenna station.

Moreover, a consistent amplitude and time calibration over the whole array is important. Slight differences in the gain of individual stations are studied using galactic noise regularly recorded as background. Nanosecond-level time synchronization is provided using a reference beacon as pioneered by LOPES [8]. The beacon continuously emits sine waves, whose relative phasing in the individual stations is used for an offline improvement of the relative timing accuracy from a few 10 ns to better than 2 ns. This is crucial for reconstructing the shape of the radio wavefront [9, 10], which, on a statistical level, contains information on the mass composition of the primary cosmic rays.



Figure 4: AERA station with logarithmic periodic dipole antenna (LPDA).



Figure 5: AERA station with Butterfly antenna.

For AERA, the analysis software framework of the Pierre Auger Observatory has been extended [11]. Since the software framework features a modular structure, it is easy to adapt for different analysis needs. Since the functionality is of general relevance for any digital radio array, it has been made available for the community, and is already in use by other experiments, e.g., Tunka-Rex [12].

3. Results

The first results of AERA concern the technical feasibility, and the properties of the radio signal. The general picture for the radio emission could be confirmed (cf. Refs. [13, 14, 15, 16] for recent theoretical results). For the first time, in addition to the east-west polarized geomagnetic emission, a radially polarized component could be identified in the measured events, which has an average relative strength of 14 % [17]. This is expected due to the Askaryan effect, which contributes to the radio emission in addition to the geomagnetic effect. Additional evidence for this had been found by LOFAR [18] in the polarization signal and by CODALEMA [19] in the amplitude signal, since the interference of the geomagnetic and Askaryan effects leads to an azimuthal asymmetry of the lateral distribution. Within the measurement uncertainties, AERA events seem to be consistent with the prediction of various simulation codes, which predict such an asymmetric lateral distribution.

The current focus of AERA analysis is on optimizing methods for the reconstruction of air-shower parameters, in particular the energy and the shower maximum. Since the radio technique measures the energy of the electromagnetic shower component in a calorimetric way, the achievable accuracy should be similar to the accuracy of the fluorescence technique. First results indicate that the achieved precision is at least similar to the precision achieved with the surface detectors [20]. Currently the reconstruction method is further optimized taking into account the asymmetry of the lateral distribution by fitting a two-dimensional lateral-distribution function to the detected radio footprint. A direct comparison to the fluorescence technique, however, requires larger statistics of corresponding hybrid events, which should be available soon.

The two main shower properties sensitive to the mass of the primary cosmic-ray particles are the atmospheric depth of the shower maximum, X_{max} , and the relative sizes of the electromagnetic and muonic shower components, the electron-muon ratio. Several properties of the radio signal can be used for the reconstruction of the shower maximum, and the corresponding methods are currently under development and test at AERA.

Two methods rely on the shape of the lateral distribution, either fitting the lateral distribution with a predefined function containing parameters sensitive to X_{max} [21], or comparing several shower simulations with different X_{max} values to the measured event [22]. In general, the closer the shower maximum to the detector, the steeper is the lateral distribution. The same general argument is true for the shape of the radio wavefront of the shower, which provides an additional method using the measured arrival times in the individual antennas [9]. Finally, the shape of the frequency spectrum is sensitive to the shower maximum [23], which potentially would provide a way to get information on X_{max} in a single antenna, while the previous methods require a detection in at least three or four antenna stations.

Radio detection is also important for the second masssensitive parameter, since the radio signal provides a measurement of the size of the electromagnetic component, and the surface detectors also measure the muonic shower component. Thus, a combination of the radio and particle measurements would provide complementary information on the mass composition. This method is especially interesting for inclined showers. First, for inclined showers the radio footprint becomes large [24], i.e., of comparable size as the particle footprint, making sparse radio arrays economic. Second, for inclined showers the electromagnetic component dies out in the air, and only muons arrive on ground. Consequently, combining particle and radio detectors seems to be the only way to measure the electron-muon ratio for inclined showers.

4. Conclusion and Outlook

AERA is the largest radio array for air-shower detection, and demonstrated that successful detection is possible with an antenna spacing of several 100 m. Its latest extension has an even coarser spacing of 750 m, which is equivalent to the spacing of the particle detectors, and should be sufficient for the detection of inclined showers. First results of AERA show that the understanding of the radio emission has dramatically improved in the last years, meaning that within all measurement uncertainties no significant discrepancies between AERA measurements and theoretical descriptions have been found so far, and more thorough tests are required.

For the reconstruction of the shower direction and energy first results are promising and indicate that AERA can achieve a precision of at least the same level as the surface detectors. The next years will show whether the accuracy for both the energy and the shower maximum can compete even with the fluorescence detectors. Moreover, we currently investigate the potential which lies in the complementarity of the simultaneous radio and particle measurements. Enhancing the overall accuracy for the shower properties will help to better understand the transition from galactic to extragalactic cosmic rays, which is expected in the energy range of AERA.

References

- [1] Pierre Auger Coll.: Nucl. Instr. Meth. A 798 (2015) 172.
- [2] M. Kleifges for the Pierre Auger Coll.: Nucl. Instr. Meth. A this issue.
- [3] F.D. Kahn, I. Lerche: Proc. of the Royal Soc. of Lon. A 289 (1966) 206.
- [4] G.A. Askaryan: Soviet Physics JETP 14 (1962) 441.
- [5] H. Falcke et al. (LOPES): Nature **435** (2005) 313.
- [6] D. Ardouin et al. (CODALEMA): Nucl. Instr. Meth. A 555 (2005) 148.
- [7] Pierre Auger Coll.: JINST 7 (2012) P10011.
- [8] F.G.Schröder et al.: Nucl. Instr. Meth. A 615 (2010) 277.
- [9] W.D. Apel et al. (LOPES): J. Cosmol. Astropart. Phys. 09 (2014) 025.
- [10] A. Corstanje et al. (LOFAR): Astropart. Phys. **61** (2015) 22.
- [11] Pierre Auger Coll.: Nucl. Instr. Meth. A 635 (2011) 92.
- [12] D. Kostunin et al. (Tunka-Rex): Nucl. Instr. Meth. A 742 (2014) 89.
- [13] K. Werner et al.: Astropart. Phys. 37 (2012) 5.
- [14] J. Alvarez-Muñiz et al.: Astropart. Phys. 35 (2012) 325.
- [15] M. Ludwig, T. Huege: Astropart. Phys. 34 (2011) 438.
- [16] V. Marin, B. Revenu : Astropart. Phys. 35 (2012) 733.
- [17] Pierre Auger Coll.: Phys. Rev. D 89 (2014) 052002.
- [18] P. Schellart et al. (LOFAR): J. Cosmol. Astropart. Phys. 10 (2014) 01.
- [19] A. Belletoile et al. (CODALEMA): Astropart. Phys. 69 (2015) 50.
- [20] C. Glaser for the Pierre Auger Coll.: AIP Conf. Proc. 1535 (2013) 68.
- [21] W.D. Apel et al. (LOPES): Phys. Rev. D 85 (2012) 071101(R).
- [22] S. Buitink et al. (LOFAR): Phys. Rev. D 90 (2014) 082003.
- [23] S. Grebe for the Pierre Auger Coll.: AIP Conf. Proc. 1535 (2013) 73.
- [24] A. Saftoiu et al. (LOPES): Nucl. Instr. Meth. A 604 (2009) S9.